.75± ACRE RESIDENTIAL LOT IN TERREBONNE PARISH, LA



Check out this quiet, country lot in Terrebonne Parish, LA. This .75± acre lot in Schriever, LA, is located close to the water and to some excellent saltwater fishing! The homesite has been established with all needed utilities available nearby. Mobile homes are allowed, and camper hookups are already installed. The property also has a 30'X20' work shop with power and water already hooked up and features an in-ground vehicle lift.

<u>Directions from the intersection of LA-182E and US-90E in Morqan City, LA:</u> Travel east on US-90E, in 19.3 miles, take Exit 194 for LA-20W toward Chacahoule, in .6 miles, take a slight left onto Bull Run Rd, in 3.1 miles the property will be located on the left.

Address: 1400 Bull Run Rd, Schriever, LA, 70395

LAND

2010-2021

call me today! To



PRESTON SMITH, MANAGING BROKER Preston@TomSmithLand.com 601.990.5070 office | 601.209.7150 cell

TomSmithLandandHomes.com















PRESTON SMITH, MANAGING BROKER Preston@TomSmithLand.com 601.990.5070 office | 601.209.7150 cell

TomSmithLandandHomes.com















AND

13nReport 2010-2021

BEST BROKERAGES









PRESTON SMITH, MANAGING BROKER Preston@TomSmithLand.com 601.990.5070 office | 601.209.7150 cell

TomSmithLandandHomes.com

Aerial Map



INTERACTIVE MAP



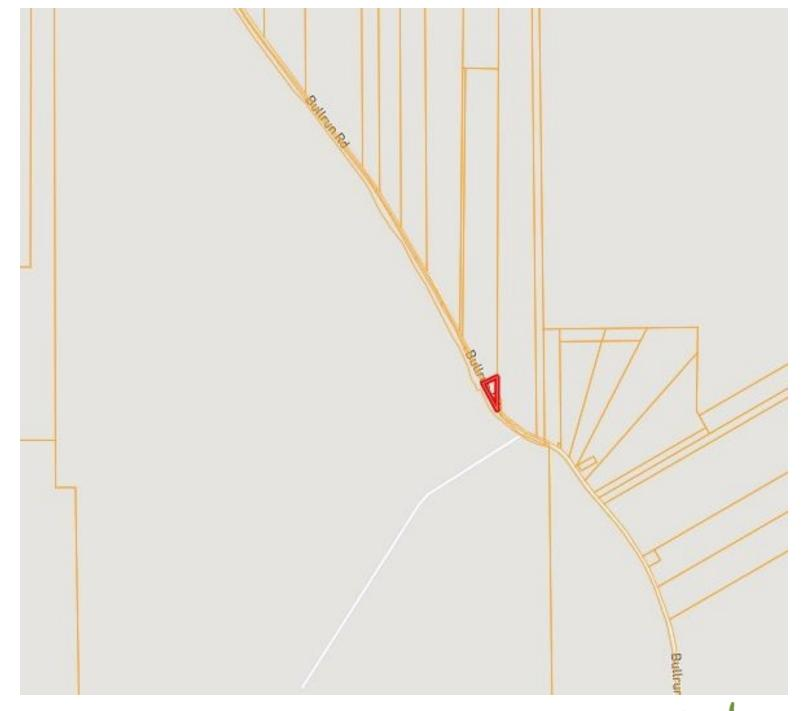
PRESTON SMITH, MANAGING BROKER Preston@TomSmithLand.com 601.990.5070 office | 601.209.7150 cell



TomSmithL Information is believed to be accurate but not guaranteed.

.andandHomes.com

Ownership Map



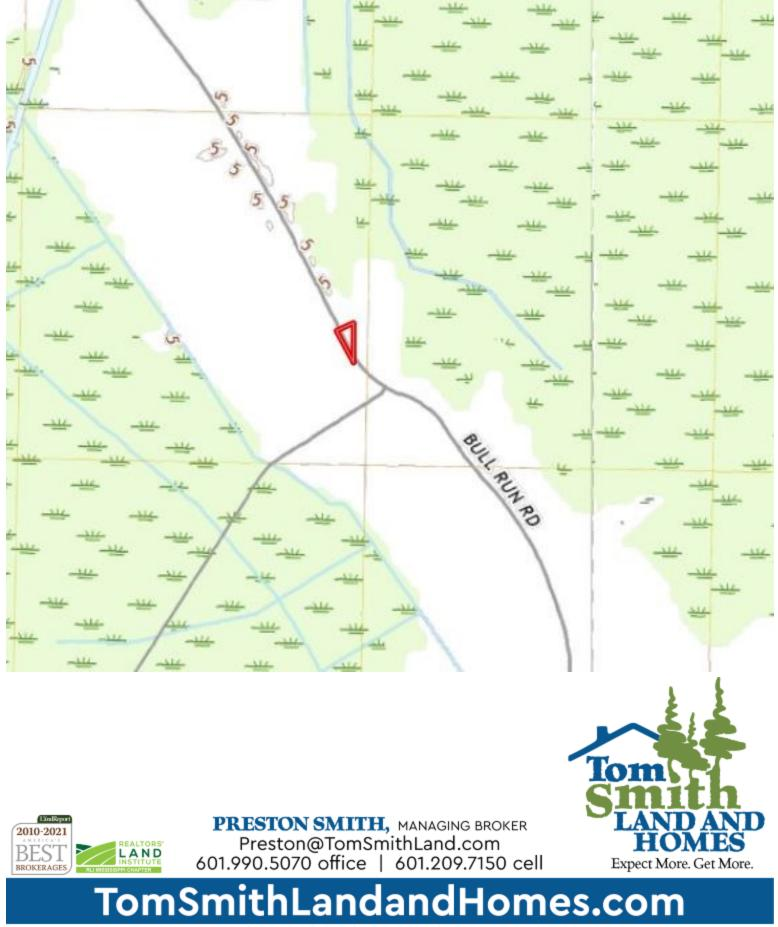


PRESTON SMITH, MANAGING BROKER Preston@TomSmithLand.com 601.990.5070 office | 601.209.7150 cell



TomSmithLandandHomes.com

Topography Map



Flood Map

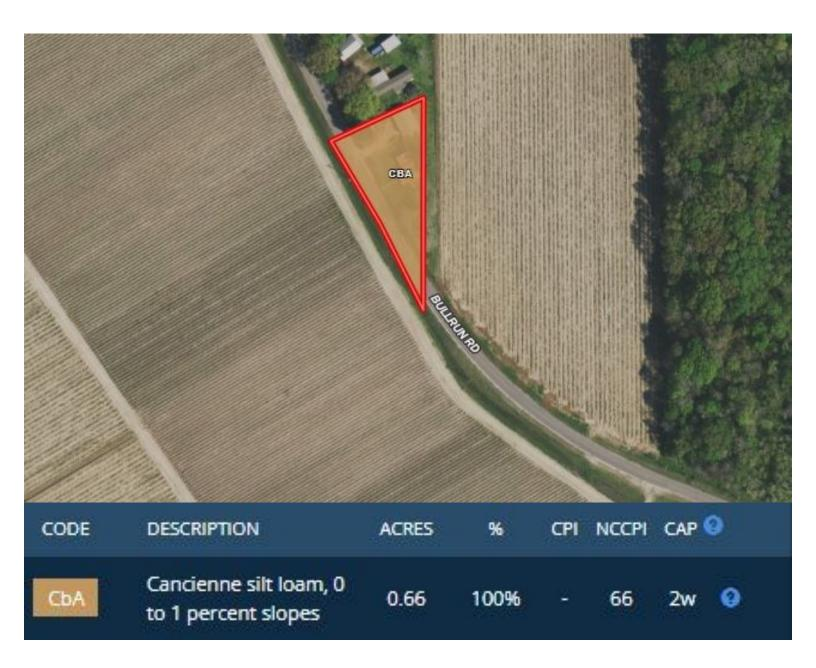




PRESTON SMITH, MANAGING BROKER Preston@TomSmithLand.com 601.990.5070 office | 601.209.7150 cell



Soil Map





Directional Map



<u>Directions from the intersection of LA-182E and US-90E in Morgan City, LA:</u> Travel east on US-90E, in 19.3 miles, take Exit 194 for LA-20W toward Chacahoule, in .6 miles, take a slight left onto Bull Run Rd, in 3.1 miles the property will be located on the left.

Address: 1400 Bull Run Rd, Schriever, LA, 70395

