## **VERSATILE 40± ACRE PROPERTY** OKTIBBEHA COUNTY, MISSISSIPPI





\$192,000 or \$4800/acre

Explore this 40+/- acre property just 10 minutes north of Starkville and MSU. Whether you envision a single home site, multiple residences, a hunting retreat, or a homestead, this parcel caters to your preferences. Located along Polly Bell Road, the land features a 23-year-old pine plantation and offers accessible utilities. The slightly rolling topography provides numerous potential home sites, allowing you to build centrally for complete seclusion or develop the land into distinct parcels. For further details or to schedule a visit, contact Michael today!



### MICHAEL HALFACRE

Office: 662,268,6333 Cell: 662.242.4220

MHalfacre@TomSmithLand.com



A Real Estate Expert You Can Trust

TomSmithLandandHomes.com











# MICHAEL HALFACRE MANAGING BROKER

Office: 662.268.6333 Cell: 662.242.4220

MHalfacre@TomSmithLand.com



# A Real Estate Expert You Can Trust TomSmithLandandHomes.com











# MICHAEL HALFACRE MANAGING BROKER

Office: 662.268.6333 Cell: 662.242.4220

MHalfacre@TomSmithLand.com



## A Real Estate Expert You Can Trust TomSmithLandandHomes.com



## **AERIAL MAP**



#### CLICK HERE FOR AN INTERACTIVE MAP LINK

### MICHAEL HALFACRE

MANAGING BROKER

Office: 662.268.6333 Cell: 662.242.4220

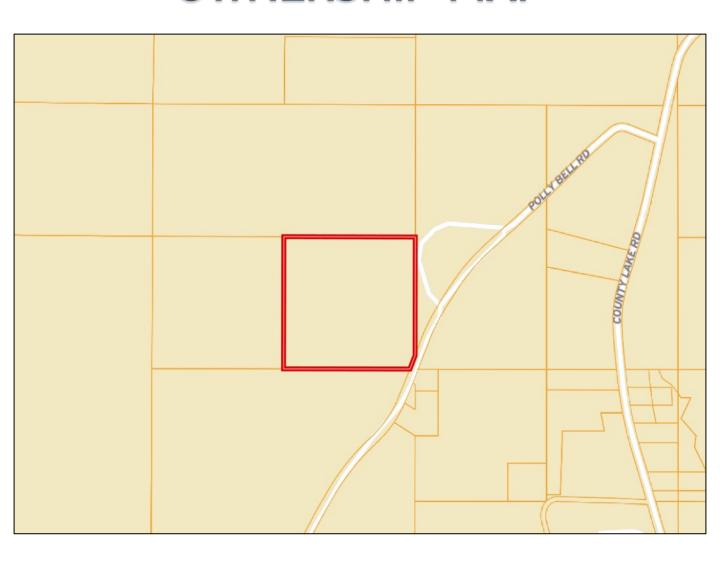
MHalfacre@TomSmithLand.com







### **OWNERSHIP MAP**



#### MICHAEL HALFACRE

MANAGING BROKER

Office: 662.268.6333 Cell: 662.242.4220

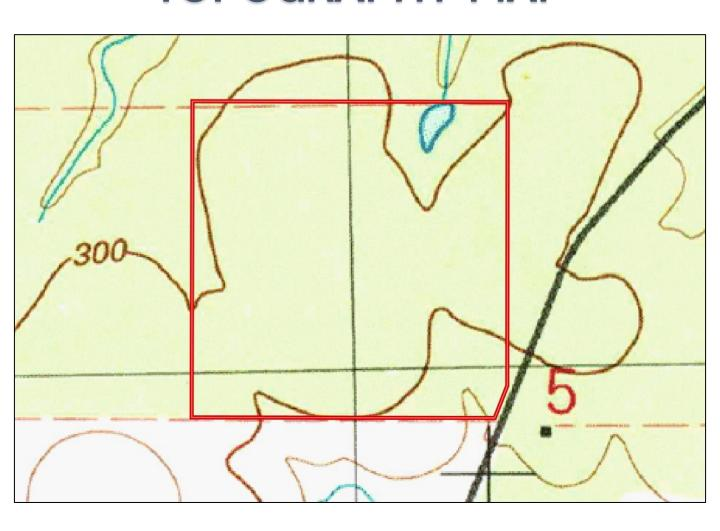
MHalfacre@TomSmithLand.com







### **TOPOGRAPHY MAP**



# MICHAEL HALFACRE MANAGING BROKER

Office: 662.268.6333 Cell: 662.242.4220

MHalfacre@TomSmithLand.com







### **SOIL MAP**




SOIL CODE	SOIL DESCRIPTION	ACRES	%	CPI	NCCPI	CAP
WcA	Wilcox silt loam, 0 to 2 percent slopes	32.01	79.47	0	62	3w
WIB2	Wilcox silty clay loam, 2 to 5 percent slopes, moderately eroded	8.27	20.53	0	45	Зе

#### MICHAEL HALFACRE

MANAGING BROKER

Office: 662.268.6333 Cell: 662.242.4220

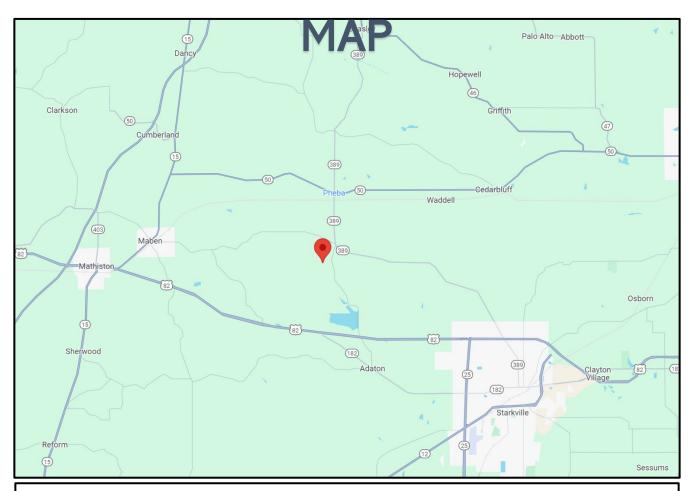
MHalfacre@TomSmithLand.com



## A Real Estate Expert You Can Trust TomSmithLandandHomes.com



### **DIRECTIONAL**



<u>Directions from the Intersection of I-82 and MS Hwy 389 North of Starkville, MS:</u> Travel north on Hwy 389 for 8 miles. Turn left onto County Lake Road and travel .3 miles. Turn right onto Polly Bell Road. After .7 mile, the property will be on the right, marked with a sign. <u>GOOGLE MAP LINK</u>



#### MICHAEL **HALFACRE**

MANAGING BROKER

Office: 662.268.6333 Cell: 662.242.4220

MHalfacre@TomSmithLand.com



A Real Estate Expert You Can Trust

TomSmithLandandHomes.com

