RECREATIONAL TRACT 33.5± Acres in Neshoba County, MS



Discover your private oasis on this 33.5± acre Neshoba County property, featuring 1.5± acres of open space for your home or hunting camp, 15± acres of timberland, and a nice 1± acre pond. Enjoy the convenience of being only 4 miles away from Philadelphia, Mississippi, while having effortless access to the Neshoba County Fairgrounds just 2.2 miles away. This property already has water, power, and a treatment plant on site. Call Tyler to schedule your showing today! Directions from Intersection of Hwy 15 and MS 21 in Philadelphia, MS: Travel MS-21N for 4.2 miles. Turn left onto County Road 1333 and property will be on the left.



TYLER KILGORE

Office: 662.268.6333 Cell: 601.562.0688

Tyler@TomSmithLand.com



A Real Estate Expert You Can Trust

TomSmithLandandHomes.com











TYLER KILGORE REALTOR®

Office: 662.268.6333 Cell: 601.562.0688 Tyler@TomSmithLand.com



A Real Estate Expert You Can Trust

2011-2023











TYLER KILGORE REALTOR®

Office: 662.268.6333 Cell: 601.562.0688 Tyler@TomSmithLand.com



A Real Estate Expert You Can Trust

2011-2023







TYLER KILGORE REALTOR®

Office: 662.268.6333 Cell: 601.562.0688 Tyler@TomSmithLand.com



A Real Estate Expert You Can Trust

TomSmithLandandHomes.com



AERIAL MAP



Interactive Map Link

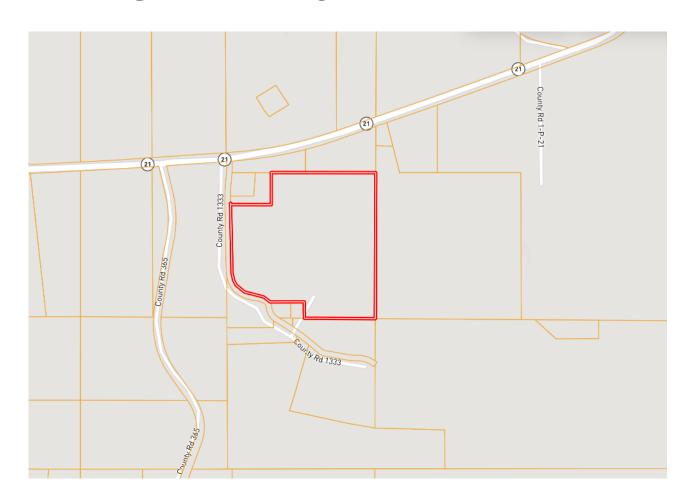


TYLER KILGORE REALTOR®

Office: 662.268.6333 Cell: 601.562.0688 Tyler@TomSmithLand.com



OWNERSHIP MAP





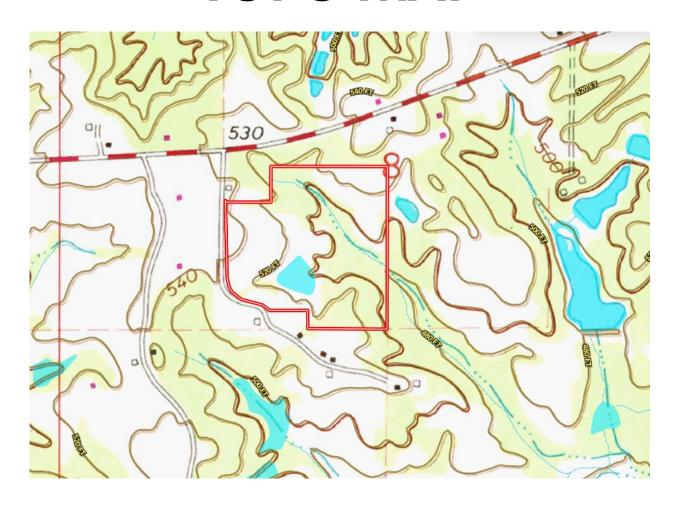
TYLER KILGORE REALTOR*

Office: 662.268.6333 Cell: 601.562.0688

Tyler@TomSmithLand.com



TOPO MAP





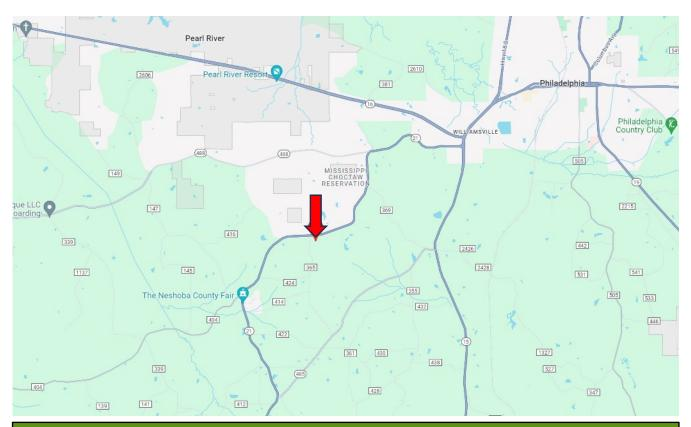
TYLER KILGORE REALTOR®

Office: 662.268.6333 Cell: 601.562.0688 Tyler@TomSmithLand.com





DIRECTIONAL MAP



<u>Directions from Intersection of Hwy 15 and MS 21 in Philadelphia, MS</u>: Travel MS-21N for 4.2 miles. Turn left onto County Road 1333. The property will be on the left.

GOOGLE MAP LINK



TYLER KILGORE REALTOR®

Office: 662.268.6333 Cell: 601.562.0688

Tyler@TomSmithLand.com



