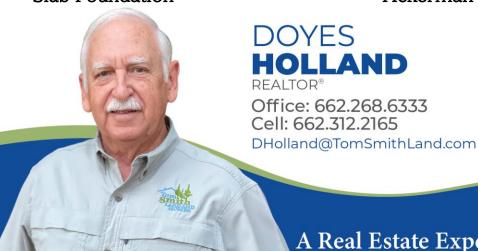
CHOCTAW COUNTY HOME 6235 HWY 15 ACKERMAN, MS 39735



- 1,300 Sq.Ft
- 3 Bed/1.5 Bath
- Situated on 1± Acre
- Paved Driveway
- Slab Foundation

- Metal Roof
- Natural Gas and Electric Appliances
- Five Minutes to Choctaw Lake
- Five Minutes to City of Ackerman
- Ackerman School District





A Real Estate Expert You Can Trust

TomSmithLandandHomes.com








Welcome to your new home! Nestled on a serene one-acre lot, this 1,300 Sq.Ft. property offers a perfect blend of tranquility and convenience. With its solid slab foundation, durable metal roof, and paved driveway, this home is built to last. The spacious living area is thoughtfully designed, and the one-acre property provides ample space for gardening and outdoor activities. Equipped with both natural gas and electric appliances for efficiency and reliability. Located just five minutes from the scenic Choctaw Lake and the city of Ackerman, you have access to recreational activities and amenities. This property is the perfect combination of country living with modern conveniences. Call Doyes Holland today for a private showing!



Information is believed to be accurate but not guarant









DOYES HOLLAND

Office: 662.268.6333 Cell: 662.312.2165

DHolland@TomSmithLand.com



A Real Estate Expert You Can Trust

TomSmithLandandHomes.com











AERIAL AND OWNERSHIP MAPS





CLICK HERE FOR AN INTERACTIVE MAP



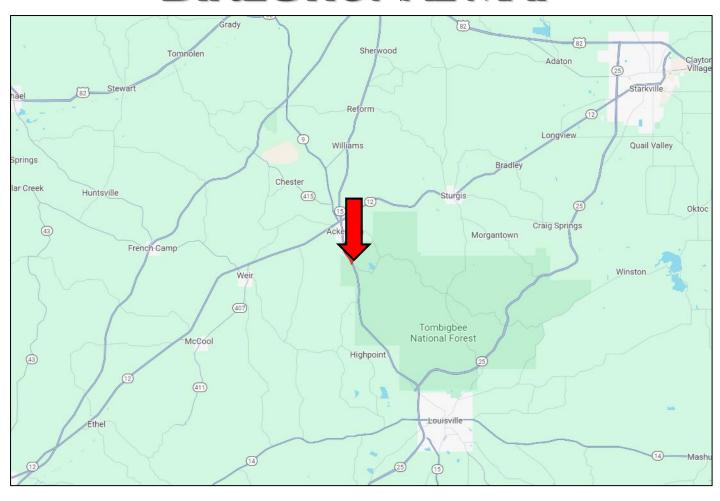


A Real Estate Expert You Can Trust

TomSmithLandandHomes.com

BEST BROKERAGES

DIRECTIONAL MAP



DIRECTIONS FROM INTERSECTION OF HWY 12 AND HWY 15 IN ACKERMAN, MS: Travel south on HWY 15 for 3 miles. The property will be on your right. GOOGLE MAP LINK 6235 Hwy 15 Ackerman, MS 39735

