## CHOCTAW COUNTY HOME 6235 HWY 15 ACKERMAN, MS 39735



- 1,300 SqFt
- 3 Bed/1.5 Bath
- Situated on 1± Acre
- Paved Driveway
- Slab Foundation

- Metal Roof
- Natural Gas and Electric Appliances
- Five Minutes to Choctaw Lake
- Five Minutes to City of Ackerman
- Ackerman School District

JAMI PRUITT REALTOR®

Office: 662.268.6333 Cell: 662.858.0608 Jami@TomSmithHomes.com



2011-2024 BEST

## A Real Estate Expert You Can Trust

TomSmithLandandHomes.com




Welcome to your new home! Nestled on a serene one-acre lot, this 1,300 SqFt property offers a perfect blend of tranquility and convenience. With its solid slab foundation, durable metal roof, and paved driveway, this home is built to last. The spacious living area is thoughtfully designed, and the one-acre property provides ample space for gardening and outdoor activities. Equipped with both natural gas and electric appliances for efficiency and reliability. Located just five minutes from the scenic Choctaw Lake and the city of Ackerman, you have access to recreational activities and amenities. This property is the perfect combination of country living with modern conveniences. Call Jami today for a private showing!



Information is believed to be accurate but not guaranteed.







#### A Real Estate Expert You Can Trust!

JAMI PRUITT

O: 662.268.6333 C: 662.858.0608 Jami@TomSmithHomes.com

TomSmithLandandHomes.com





Information is believed to be accurate but not guaranteed



## A Real Estate Expert You Can Trust!

JAMI PRUITT

O: 662.268.6333 C: 662.858.0608 Jami@TomSmithHomes.com

TomSmithLandandHomes.com





Information is believed to be accurate but not guaranteed

## **AERIAL AND OWNERSHIP MAPS**



#### CLICK HERE FOR AN INTERACTIVE MAP

15


15

## A Real Estate Expert You Can Trust!



O: 662.268.6333 C: 662.858.0608 Jami@TomSmithHomes.com

TomSmithLandandHomes.com

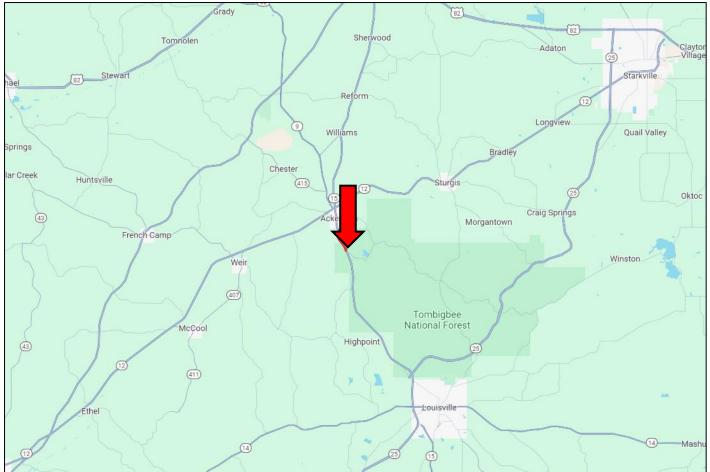




VID)

Expect More. Get More.

# DIRECTIONAL MAP



DIRECTIONS FROM INTERSECTION OF HWY 12 AND HWY 15 IN ACKERMAN, MS: Travel south on HWY 15 for 3 miles. The property will be on your right. <u>GOOGLE MAP LINK</u> 6235 Hwy 15 Ackerman, MS 39735





TomSmithLandandHomes.com