

### \$117,500







A Real Estate Expert You Can Trust

TomSmithLandandHomes.com

nformation is believed to be accurate but not guaranteed.





Looking to build your dream business in one of Mississippi's fastest-growing commercial areas? This 0.4± acre Rankin County lot is ideally situated in Pearl, MS, offering exceptional visibility near Bass Pro Shops, Trustmark Park, and a wide array of thriving businesses. Zoned C2, it's ideal for a variety of commercial ventures. Conveniently located off I-20, with easy access to I-55 and US 49, this property provides the perfect combination of accessibility and opportunity in a rapidly expanding commercial area. Don't miss the chance to make your business vision come true in this prime location!

Call Chad to schedule your tour today!

A Real Estate Expert You Can Trust!

#### CHAD WILSON

REALTOR<sup>®</sup>

O: 601.898.2772 C: 601.750.1970 Chad@TomSmithLand.com

TomSmithLandandHomes.com









#### A Real Estate Expert You Can Trust!

### CHAD WILSON

O: 601.898.2772 C: 601.750.1970 Chad@TomSmithLand.com

TomSmithLandandHomes.com

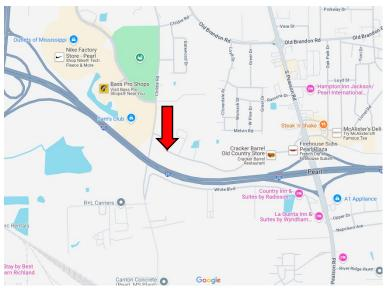


# MAPS

## Click Here for the LandID Interactive Map Link







Directions from I-20 and Pearson Road in

Pearl, MS: Take exit 48 for Pearl. Turn left
onto Pearson Road and travel 0.2 miles. Turn
left onto Riverwind Drive. After 0.7 miles, the
property will be on the left.

Google Map Link





2011-2024

A Real Estate Expert You Can Trust

TomSmithLandandHomes.com

Information is believed to be accurate but not guaranteed.