
Residential Lot Bolivar County, MS





257 South Tims Ave. Boyle, MS

Looking for a place to build in Bolivar County, MS? This 0.24+/-acre, 75x140 parcel offers leveled dirt work and partial plumbing. A 1,700 square foot home would be lovely on this quiet street in Boyle. The property is convenient to Hwy. 61 and just over three miles from Cleveland. Complete this build out with your personal touch. Call Emerson today!

Directions from the corner of HWY 61 and HWY 8 in Cleveland, MS:
Travel west on Hwy. 61 for approximately 3 miles. Turn right onto Hwy. 446W and then left onto South Tims Ave. the destination is on the left.

\$24,500

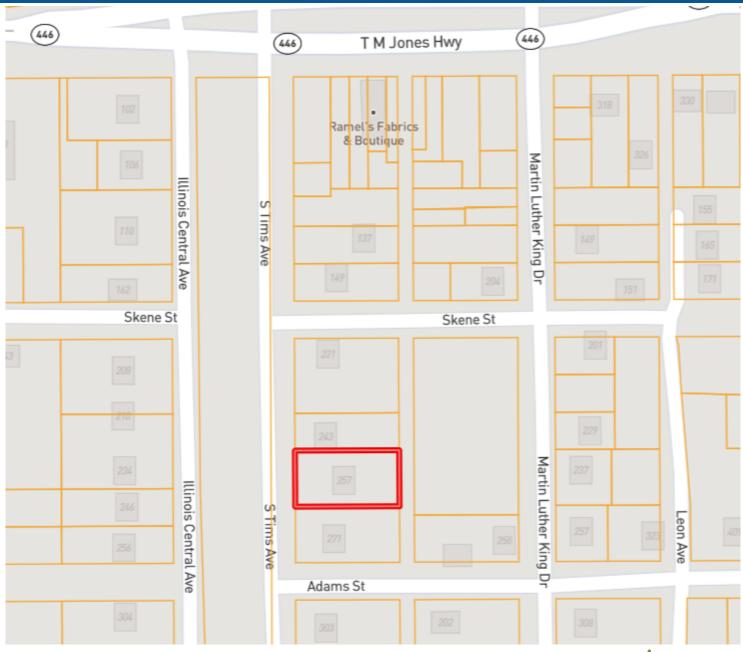




2011-2020 BEST BROKERAGES EMERSON LOVELACE, REALTOR® Emerson@TomSmithLand.com 662.441.2500 office | 601.715.3302 cell

Expect More. Get More.

OWNERSHIP MAP









AERIAL MAP



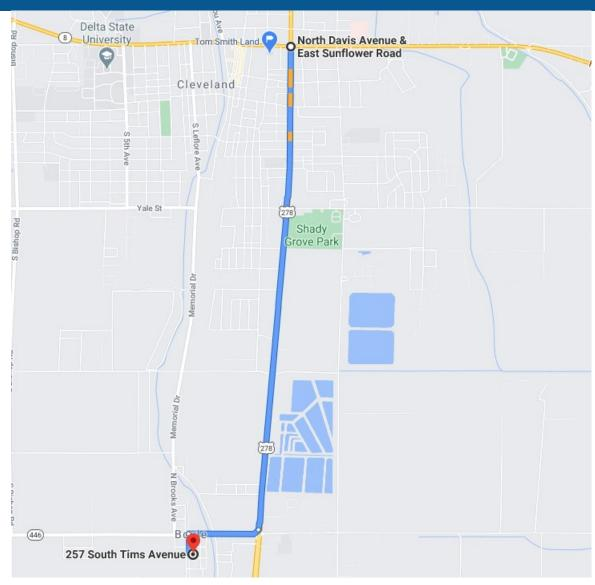
Click for Interactive Map



EMERSON LOVELACE, REALTOR® Emerson@TomSmithLand.com 662.441.2500 office | 601.715.3302 cell



DIRECTIONAL MAP



Address: 257 South Tims Ave. Boyle, MS 38730

<u>Directions from the corner of HWY 61 and HWY 8 in Cleveland, MS:</u> Travel west on Hwy. 61 for approximately 3 miles. Turn right onto Hwy. 446W and then left onto South Tims Ave. the destination is on the left. <u>Click for directions.</u>



EMERSON LOVELACE, REALTOR® Emerson@TomSmithLand.com 662.441.2500 office | 601.715.3302 cell

